DEUBLIN SERIES Self-Aligning Swivel Joint

Handles rotary and angular alignment motion with positive sealing.

BULLETIN 4001

Special design features :

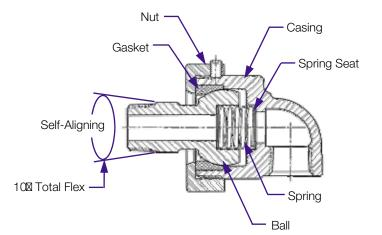
DEUBLIN®

- 10°angular flexibility permits positive positioning of lines.
- Outperforms and outlasts flexible hose with lower pressure drops.
- Faster and easier piping installation. Fabrications simplified.
- Eliminate the hazards of leaking pipe connections or catastrophic hose failures.
- Dog-leg arrangements accommodate hinged and lifting motions of presses.

DEUBLIN is recognized as the pioneer and leader in the development and manufacture of spring-loaded, single-seat Self-Aligning Swivel Joints. These unique products handle 360° rotating and 10° angular movement between machinery and pipe work.

DEUBLIN Self-Aligning Swivel Joints convey hot and cold water, alternating steam and water and heat transfer fluids.





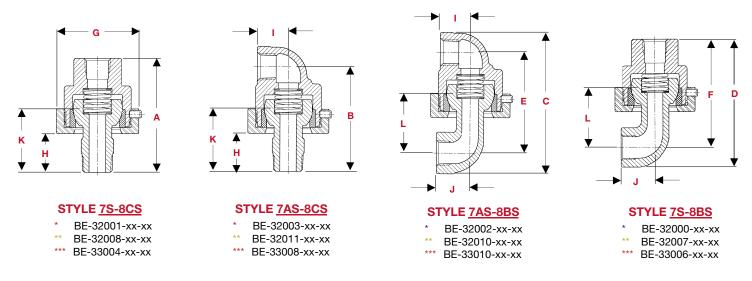


Self-Aligning Swivel Joint

DEUBLIN supplies several different styles and sizes to suit your application.

DEUBLIN / STANDARD SERIES

Standard Series Self-Aligning Swivel Joints are built for steam, hot oil, water and alternating steam and water service.



* Basic assembly number – Standard Series, All Bronze, available in 1/2" (13mm) and 3/4" (19mm) sizes. Dimensions located in Table 1.

** Basic assembly number-Standard Series, Malleable Iron Casing with Bronze Nut & Ball. Available in 1/2" (13mm)

to 1-1/2" (38mm) sizes. Dimensions located in Table 1.

** Basic assembly number—Series 600, All Steel, available in 1-1/4" (32mm) and 1-1/2" (38mm) sizes. Dimensions located in Table 2.

JOINT SIZE	SIZE CODE	A	В	с	D	E	F	G	н	I	J	к	L
1/2"	08	3.38"	3.38"	4.88"	3.66"	3.04"	3.04"	2.58"	1.32"	.97"	1.19"	2.22"	1.88"
15mm		86	86	124	93	77	77	66	34	25	30	56	48
3/4"	12	3.80"	3.77"	5.26"	4.48"	3.64"	3.67"	3.21"	1.42"	1.19"	1.31"	2.50"	2.37"
20mm		96	96	134	114	92	93	92	36	30	33	63	60
1"	16	4.69"	4.16"	6.00"	5.11"	4.10"	4.63"	3.62"	1.63"	1.50"	1.50"	2.81"	2.75"
25mm		119	106	152	130	104	118	92	41	38	38	71	70
1-1/4"	20	4.89"	4.70"	7.34"	6.31"	5.06"	5.25"	3.87"	1.59"	1.69"	1.81"	2.80"	3.16"
32mm		124	119	186	160	129	133	98	40	43	46	71	80
1-1/2"	24	5.56"	5.44"	7.55"	6.36"	5.06"	5.18"	5.00"	2.15"	2.16"	2.31"	3.53"	3.15"
40mm		141	138	192	162	129	132	127	54	55	59	90	80

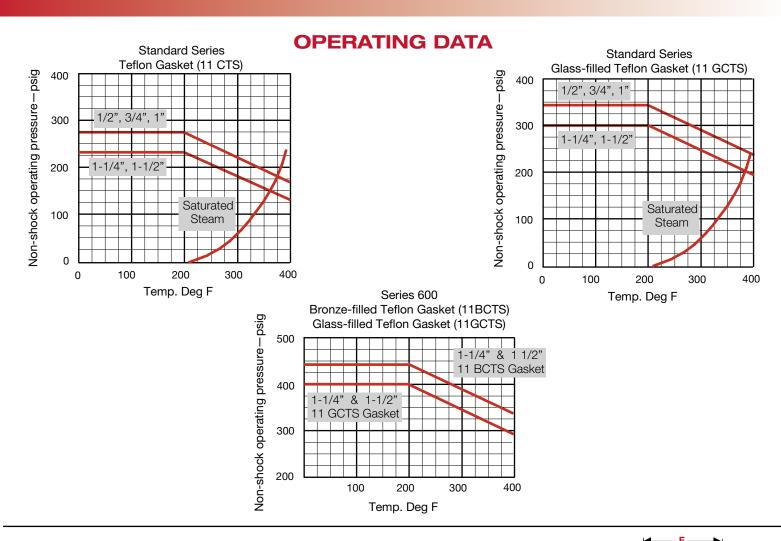
TABLE 1 DIMENSIONS / STANDARD SERIES, - inches & mm

DEUBLIN SERIES 600 / ALL STEEL

Series 600 Self-Aligning Swivel Joints are designed for high-pressure hydraulic service, alternating high-pressure oil and steam. Available in socket weld ends on special request. Contact *DEUBLIN*.

JOINT SIZE	SIZE CODE	Α	В	с	D	E	F	G	н	I	J	к	L
1-1/4"	20	5.38"	5.28"	7.53"	6.40"	5.28"	5.34"	4.49"	1.88"	2.03"	2.12"	3.19"	3.18"
32mm		137	134	191	163	134	136	114	48	52	54	81	81
1-1/2"	24	6.23"	6.19"	8.59"	7.23"	6.03"	6.04"	5.00"	2.25"	2.25"	2.62"	3.88"	3.69"
40mm		158	157	218	184	153	153	127	57	57	67	99	94

TABLE 2 DIMENSIONS / 600 SERIES, All STEEL -inches & mm

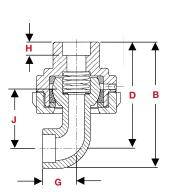


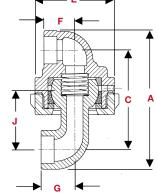
DEUBLIN SERIES 600 / ALL STEEL, INJECTED FLAKED GRAPHITE SEALANT.

Designed for hot oil and high-pressure steam applications. These joints come standard with socket weld ends. Available with flanged ends on special request. Contact *DEUBLIN*.

OPERATING DATA

- Hot Oil 200 psig Max. (14 kg/cm²) 446 °F Max. (230 °C)
- Steam 700 psig Max. (49 kg/cm²) 446 °F Max. (230 °C)





STYLE <u>7S-8BS</u> BE-43006-xx-41

STYLE <u>7AS-8BS</u> BE-43010-xx-41

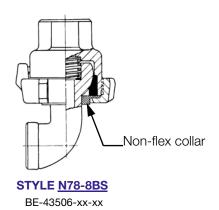
DIMENSIONS / 600 SERIES-ALL STEEL, GRAPHITE INJECTED - inches & mm

JOINT SIZE	SIZE CODE	Α	В	с	D	Е	F	G	н	J
1-1/4"	20	7.53"	6.41"	5.28"	5.35"	5.00"	2.03"	2.12"	.56"	3.19"
32mm		191	163	134	136	127	52	54	14	81
1-1/2"	24	8.67"	7.60"	6.12"	6.38"	5.00"	2.31"	2.69"	.50"	3.81"
40mm		220	193	155	162	127	59	68	13	97

Self-Aligning Swivel Joint

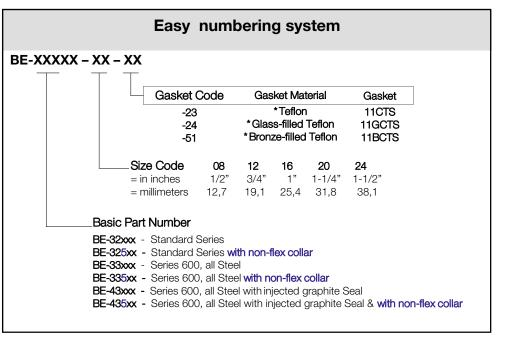
DEUBLIN "Non-flex" Collar

The "Non-Flex" Type Swivel Joints are available in the same styles, sizes, and materials as standard swivel joints, but a steel split collar is added between the nut and the gasket. The neck of the ball is machined to provide a bearing with this collar. This allows 360° rotation, but eliminates the 10° side flexing. In dogleg, or three-joint assembly, it is recommended that the "Non-Flex" swivel joint be used only at the top anchor point of the assembly. Regular swivel joints at the other two points relieve binding and allow for piping misalignment.



DEUBLIN easy to follow numbering system

To order *DEUBLIN* swivel joint, state the complete part number as follows: First, state the Basic Assembly Number, second, indicate the Size Code, third, add the Gasket Code number.



* DuPont trademark



DEUBLIN GmbH Nassaustraße 10 65719 Hofheim a. Ts. Fon: +49 - 6122 - 8002-0 Fax: +49 - 6122 - 15 888 E-Mail: info@deublin.de

www.deublin.com